

UNIVERSITY OF PUERTO RICO AT MAYAGUEZ INSTITUTIONAL PROFILE 2020-2021

OFFICIAL NAME

 University of Puerto Rico at Mayaguez Article 4, Law No. 1 of 1966 Certification No. 103 (1999-2000) JS

FOUNDATION

• Established in 1911.

INSTITUTIONAL ACCREDITATION AND LICENSE

- Accredited by the Middle States Commission on Higher Education (MSCHE) since1946. Most recent re-accreditation: November 2018 Next Self Study Evaluation: 2024-2025
- · Licensed by the Council of Higher Education of Puerto Rico since 1997
- · National Council for Accreditation of Teacher Education (NCATE)
- Accreditation Board of Engineering and Technology (ABET)
- · American Chemical Society (ACS)
- Association of College and Research Libraries (ACRL), American Libraries Association (ALA)
- · International Association of Counseling Services (IACS)
- National League for Nursing Accrediting Commission (NLNAC)
- · Association to Advance Collegiate Schools and Programs (AACSP)

CARNEGIE CLASSIFICATION 2018

- Basic: Master's Colleges & Universities: Larger Programs
- · Undergraduate Instructional Program:
 - Professions plus arts & sciences, some graduate coexistence
- Graduate Instructional Program:
- Research Doctoral: STEM-dominant
- Enrollment Profile: Very high undergraduate
- Undergraduate Profile:
 - Four-year, full-time, selective, lower transfer-in
- · Size and Setting: Four-year, large, primarily nonresidential

COMPARABLE INSTITUTIONS

- · Ball State University-Indiana
- Bowling Green State University Main Campus -Ohio
- · Central Michigan University
- · East Tennessee State University
- Georgia Southwestern University
- Northern Arizona University
- Sam Houston State University -Texas
- University of Louisiana at Lafayette
- · University of Mississippi Main Campus
- Wright State University Ohio
- North Dakota State University Main Campus

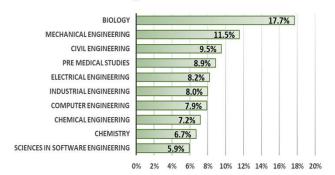
INSTITUTIONAL FACTS

INSTITUTIONAL FACTS		
•	Personnel	2164
	 Teaching Faculty 	495
•	Freshmen Enrollment	1902
٠	Total Enrollment*	12825
	 Undergraduated 	11966
	- Graduated	859
٠	Degrees Conferred 2019	1897
•	Retention Rate (Fall 2019)	91.6%
•	Graduation Rate (Cohort 2011)	52.5%

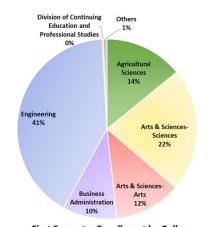
^{*}First Semester

APPLICANTS

First 10 Bachelors Program of Highest Demand



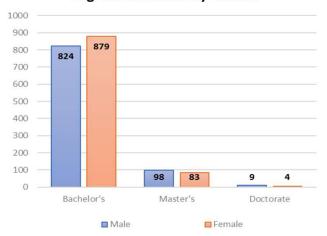
ENROLLMENT



First Semester Enrollment by College

DEGREES

Degrees Awarded by Gender



Office of Institutional Planning, Research, and Continuous Improvement http://oiip.upm.edu/ June 2021 SMR